CASCADE FIRE PROTECTION DISTRICT NOTICE OF REGULAR MEETING AND AGENDA

Cascade Fire Station 8015 Severy Road Cascade, Colorado Monday, April 8, 2024 - 6:30 P.M.

From computer, tablet or smartphone. https://video.cloudoffice.avaya.com/join/915629954
By phone United States: +1 (213) 463-4500 Access Code: 915629954

Public invited to attend

Board of Directors

Mike Whittemore, President	Term Expires May 2025
Steve Lewis, Treasurer	Гегт Expires May 2027
Quentin Deramus, Assistant Secretary	Гегт Expires May 2025
Farris Issacson, Assistant Secretary	Гегт Expires May 2025
Bruce Seachris, Assistant Secretary	Term Expires May 2025

AGENDA

- 1. Call to Order
- 2. Declaration of Quorum/Director Qualifications/Reaffirmation of Disclosures
- 3. Approval of Agenda
- **4. Approval of Board Meeting Minutes-** from the meeting on March 11, 2024 (included in packet).
- 5. Financial Matters
 - a. Acceptance of Unaudited Financial Statements as of March 31, 2024 Balance Sheet and Profit and Loss/Budget Report (included in packet).
 - b. Ratification and Approval of Payables for the period ending April 8, 2024 (included in packet).
- 6. Cascade Volunteer Fire Department Chief's Report
- 7. Old Business
 - a. VHF Communications Tower Damage
 - b. Increased Response to Calls
- 8. Legal Matters
- 9. New Business
- 10. Executive Session
- **11. Public Comment** (Items Not on the Agenda Only. Comments are limited to 3 minutes per person and taken in Order In Which They Appear on Sign-Up Sheet)

12.Other Business

a. Next Meeting scheduled for May 13, 2024, at 6:30PM.

13.Adjournment



MINUTES OF A REGULAR MEETING OF THE BOARD OF DIRECTORS OF THE CASCADE FIRE PROTECTION DISTRICT HELD MARCH 11, 2024, AT 6:30 PM

A regular meeting of the Board of Directors of the Cascade Fire Protection District was held on Monday, March 11, 2024, at 6:30 PM, at Cascade Fire Station, 8015 Severy Road, Cascade, CO, and via video teleconference. The meeting was open to the public.

Directors in Attendance:

Mike Whittemore Quentin Deramus (Excused) Steve Lewis Farris Issacson Bruce Seachris

Also in Attendance:

Adam Noel, WSDM District Managers Chief Karen Bodine, Cascade Volunteer Fire Department

- 1. Call to Order: President Whittemore called the meeting to order at 6:30 p.m.
- **2. Declaration of Quorum/Director Qualifications/Reaffirmation of Disclosures:** President Whittemore confirmed a quorum was present.
- **3. Approval of Agenda:** Director Issacson moved to approve the Agenda as presented; seconded by Director Lewis. Motion passed unanimously.
- **4. Approval of Board Meeting Minutes February 12, 2024**: After review, Director Lewis moved to approve the February 12, 2024 Minutes; seconded by Director Seachris. Motion passed unanimously.

5. Financial Matters

- a. Acceptance of Unaudited Financial Statements as of February 29, 2024 Balance Sheet and Profit and Loss/Budget Report: Mr. Noel presented the Unaudited Financial Statements as of February 29, 2024. After review, President Whittemore moved to approve the Unaudited Financial Statements as of February 29, 2024; seconded by Director Seachris. Motion passed unanimously.
- b. Ratification and Approval of Payables for the period ending March 11, 2024: Mr. Noel presented the Payables for the period ending March 11, 2024. After review, Director Seachris moved to approve the Payables for the period ending March 11, 2024; seconded by Director Issacson. Motion passed unanimously.
- **6.** Cascade Volunteer Fire Department Chief's Report: Chief Bodine presented the Chief's Report. She noted the ISO rating has moved up from a 5 to a 4 which is an

improvement due to water source and education/training. She reported that Fire Engine #1820 is at the CSFD repair shop due to a pump issue.

7. Old Business

- a. VHF Communications Tower Damage: Mr. Noel discussed the VHF communications tower damage and noted that Cascade Metro District has provided written approval to allow the repairs needed.
- b. Increased Response to Calls: The Board discussed and reviewed the stipulations and differences between employees and contractors regarding the Cascade volunteer fire department staff and how the District can provide an increased response to calls. President Whittemore provided a review of the volunteer fire department member program requirements including the compensation model and requiring that department members apply for the program. The Board requested Chief Bodine present this program model to the fire department members and provide feedback.
- **8.** Legal Matters: There were no legal matters.

9. New Business

- a. 2023 Audit Exemption: Mr. Noel presented the Resolution for the 2023 Audit Exemption. After review, President Whittemore moved to approve the Resolution for the 2023 Audit Exemption; seconded by Director Seachris. Motion passed unanimously.
- 10. Executive Session: The Board determined there was no need for an executive session.
- 11. Public Comment: There was no public comment.

12. Other Business

Respectfully submitted,

- a. Next Meeting scheduled for April 8, 2024 at 6:30 p.m.
- **13. Adjournment:** The Board unanimously adjourned the meeting at 7:30 p.m.

By:	
·	Secretary for the Meeting
THESE MIN	UTES ARE APPROVED AS THE OFFICIAL MARCH 11, 2024 MINUTES OF
THE CASCA	DE FIRE PROTECTION DISTRICT BY THE BOARD OF DIRECTORS
SIGNING BE	ELOW:

Mike Whittemore	
Quentin Deramus	
Steve Lewis	
Farris Issacson	
Bruce Seachris	



Cascade Fire Protection District Balance Sheet

As of March 31, 2024

ASSETS Current Assets Checking/Savings ENT (00) Savings ENT (10) CHECKING Ent (57) 3 month CD Ent (56) -13 Month CD Ent (56) -13 Month CD ENT (58) -5 Month CD Accounts Receivable Total Current Assets Current Liabilities Current Liabilities Current Liabilities Accounts Payable Accounts		Mar 31, 24
Checking/Savings 68,195.37 ENT (10) CHECKING 180,696.45 Ent (57) 3 month CD 205,676.20 Ent (54) - 13 Month CD -36.69 Ent (55) - 13 Month CD 81,955.87 Ent (56) - 13 Month CD 52,645.19 ENT (58) - 5 Month CD 105,474.54 Total Checking/Savings 694,606.93 Accounts Receivable 12,738.00 Accounts Receivable 127,661.79 Total Accounts Receivable 140,399.79 Total Current Assets 835,006.72 TOTAL ASSETS 835,006.72 LIABILITIES & EQUITY Liabilities Current Liabilities 1,812.95 Total Accounts Payable 1,812.95 Total Accounts Payable 1,812.95 Other Current Liabilities 127,661.79 Total Other Current Liabilities 127,661.79 Total Current Liabilities 129,474.74 Total Liabilities 129,474.74 Total Liabilities 129,474.74 Total Liabilities 129,474.74 Equity 171,098.07 <td< th=""><th>ASSETS</th><th></th></td<>	ASSETS	
ENT (00) Savings ENT (10) CHECKING ENT (57) 3 month CD Ent (54) - 13 Month CD Ent (54) - 13 Month CD Ent (56) - 13 Month CD ENT (58) - 5 Month CD Total Checking/Savings Accounts Receivable Accounts Receivable Accounts Receivable Property Tax Receivable Total Accounts Receivable Total Accounts Receivable Total Current Assets ELIABILITIES & EQUITY Liabilities Current Liabilities Accounts Payable Accounts Payable Accounts Payable Total Accounts Payable Total Accounts Payable Total Accounts Payable Accounts Payable Accounts Payable Total Accounts Payable Accounts Payable Accounts Payable Total Accounts Payable Accounts Payable Accounts Payable Total Accounts Payable Total Accounts Payable Account	Current Assets	
ENT (10) CHECKING	Checking/Savings	
Ent (57) 3 month CD 205,676.20 Ent (54) - 13 Month CD 31,955.87 Ent (56) - 13 Month CD 52,645.19 ENT (58) - 5 Month CD 105,474.54 Total Checking/Savings 694,606.93 Accounts Receivable 12,738.00 Accounts Receivable 127,661.79 Total Accounts Receivable 140,399.79 Total Current Assets 835,006.72 TOTAL ASSETS 835,006.72 LIABILITIES & EQUITY Liabilities Current Liabilities 2 Accounts Payable 1,812.95 Accounts Payable 1,812.95 Other Current Liabilities 127,661.79 Total Other Current Liabilities 127,661.79 Total Current Liabilities 129,474.74 Total Liabilities 129,474.74 Equity Unrestricted Net Assets 477,967.13 Opening Balance Equity 171,098.07 Net Income 56,466.78 Total Equity 705,531.98	ENT (00) Savings	68,195.37
Ent (54) - 13 Month CD -36.69 Ent (55) - 13 Month CD \$1,955.87 Ent (56) - 13 Month CD 105,474.54 ENT (58) - 5 Month CD 105,474.54 Total Checking/Savings 694,606.93 Accounts Receivable 12,738.00 Accounts Receivable 127,661.79 Total Accounts Receivable 140,399.79 Total Current Assets 835,006.72 TOTAL ASSETS 835,006.72 LIABILITIES & EQUITY Liabilities Current Liabilities 2 Accounts Payable 1,812.95 Total Accounts Payable 1,812.95 Other Current Liabilities 127,661.79 Total Other Current Liabilities 127,661.79 Total Current Liabilities 129,474.74 Total Liabilities 129,474.74 Equity Unrestricted Net Assets 477,967.13 Opening Balance Equity 171,098.07 Net Income 56,466.78 Total Equity 705,531.98		180,696.45
Ent (55) - 13 Month CD 81,955.87 Ent (56) - 13 Month CD 52,645.19 ENT (58) - 5 Month CD 105,474.54 Total Checking/Savings 694,606.93 Accounts Receivable 12,738.00 Property Tax Receivable 127,661.79 Total Accounts Receivable 140,399.79 Total Current Assets 835,006.72 TOTAL ASSETS 835,006.72 LIABILITIES & EQUITY Liabilities Current Liabilities 2 Accounts Payable 1,812.95 Total Accounts Payable 1,812.95 Other Current Liabilities 127,661.79 Total Other Current Liabilities 127,661.79 Total Current Liabilities 129,474.74 Total Liabilities 129,474.74 Equity Unrestricted Net Assets 477,967.13 Opening Balance Equity 171,098.07 Net Income 56,466.78 Total Equity 705,531.98	` '	•
Ent (56) - 13 Month CD 52,645.19 ENT (58) - 5 Month CD 105,474.54 Total Checking/Savings 694,606.93 Accounts Receivable 12,738.00 Property Tax Receivable 127,661.79 Total Accounts Receivable 140,399.79 Total Current Assets 835,006.72 TOTAL ASSETS 835,006.72 LIABILITIES & EQUITY Liabilities Current Liabilities 1,812.95 Accounts Payable 1,812.95 Total Accounts Payable 1,812.95 Other Current Liabilities 127,661.79 Total Other Current Liabilities 127,661.79 Total Current Liabilities 129,474.74 Total Liabilities 129,474.74 Equity Unrestricted Net Assets 477,967.13 Opening Balance Equity 171,098.07 Net Income 56,466.78 Total Equity 705,531.98	` '	
ENT (58) - 5 Month CD 105,474.54 Total Checking/Savings 694,606.93 Accounts Receivable 12,738.00 Property Tax Receivable 127,661.79 Total Accounts Receivable 140,399.79 Total Current Assets 835,006.72 TOTAL ASSETS 835,006.72 LIABILITIES & EQUITY Liabilities Current Liabilities 4ccounts Payable Accounts Payable 1,812.95 Total Accounts Payable 1,812.95 Other Current Liabilities 127,661.79 Total Other Current Liabilities 127,661.79 Total Current Liabilities 129,474.74 Total Liabilities 129,474.74 Equity Unrestricted Net Assets 477,967.13 Opening Balance Equity 171,098.07 Net Income 56,466.78 Total Equity 705,531.98		•
Total Checking/Savings 694,606.93 Accounts Receivable 12,738.00 Property Tax Receivable 127,661.79 Total Accounts Receivable 140,399.79 Total Current Assets 835,006.72 TOTAL ASSETS 835,006.72 LIABILITIES & EQUITY Liabilities Current Liabilities 2 Accounts Payable 1,812.95 Accounts Payable 1,812.95 Other Current Liabilities 127,661.79 Total Other Current Liabilities 127,661.79 Total Current Liabilities 129,474.74 Total Liabilities 129,474.74 Equity Unrestricted Net Assets 477,967.13 Opening Balance Equity 171,098.07 Net Income 56,466.78 Total Equity 705,531.98	· ·	•
Accounts Receivable 12,738.00 Property Tax Receivable 127,661.79 Total Accounts Receivable 140,399.79 Total Current Assets 835,006.72 TOTAL ASSETS 835,006.72 LIABILITIES & EQUITY Liabilities Current Liabilities Current Liabilities Accounts Payable 1,812.95 Total Accounts Payable 1,812.95 Other Current Liabilities 127,661.79 Total Other Current Liabilities 127,661.79 Total Current Liabilities 129,474.74 Total Liabilities 129,474.74 Equity Unrestricted Net Assets 477,967.13 Opening Balance Equity 171,098.07 Net Income 56,466.78 Total Equity 705,531.98	ENT (58) - 5 Month CD	105,474.54
Accounts Receivable Property Tax Receivable 12,738.00 127,661.79 Total Accounts Receivable 140,399.79 Total Current Assets 835,006.72 TOTAL ASSETS 835,006.72 LIABILITIES & EQUITY Liabilities Current Liabilities Accounts Payable Accounts Payable Accounts Payable 1,812.95 1,812.95 Total Accounts Payable Deferred Property Tax 127,661.79 127,661.79 Total Other Current Liabilities Deferred Property Tax 127,661.79 129,474.74 Total Current Liabilities 129,474.74 129,474.74 Total Liabilities 129,474.74 170 Liabilities 129,474.74 Fourity Unrestricted Net Assets Opening Balance Equity Net Income 56,466.78 477,967.13 56,466.78 Total Equity 705,531.98	Total Checking/Savings	694,606.93
Property Tax Receivable 127,661.79 Total Accounts Receivable 140,399.79 Total Current Assets 835,006.72 TOTAL ASSETS 835,006.72 LIABILITIES & EQUITY 835,006.72 Liabilities Current Liabilities Accounts Payable 1,812.95 Total Accounts Payable 1,812.95 Other Current Liabilities 127,661.79 Total Other Current Liabilities 127,661.79 Total Current Liabilities 129,474.74 Total Liabilities 129,474.74 Equity 171,098.07 Net Income 56,466.78 Total Equity 705,531.98	Accounts Receivable	
Total Accounts Receivable 140,399.79 Total Current Assets 835,006.72 TOTAL ASSETS 835,006.72 LIABILITIES & EQUITY 835,006.72 Liabilities Current Liabilities Accounts Payable 1,812.95 Total Accounts Payable 1,812.95 Other Current Liabilities 127,661.79 Total Other Current Liabilities 127,661.79 Total Current Liabilities 129,474.74 Total Liabilities 129,474.74 Equity Unrestricted Net Assets 477,967.13 Opening Balance Equity 171,098.07 Net Income 56,466.78 Total Equity 705,531.98	Accounts Receivable	•
Total Current Assets 835,006.72 TOTAL ASSETS 835,006.72 LIABILITIES & EQUITY Liabilities Current Liabilities Accounts Payable Accounts Payable 1,812.95 Total Accounts Payable 1,812.95 Other Current Liabilities 127,661.79 Total Other Current Liabilities 127,661.79 Total Current Liabilities 129,474.74 Total Liabilities 129,474.74 Equity 477,967.13 Opening Balance Equity 171,098.07 Net Income 56,466.78 Total Equity 705,531.98	Property Tax Receivable	127,661.79
TOTAL ASSETS LIABILITIES & EQUITY Liabilities Current Liabilities Accounts Payable Accounts Payable Accounts Payable 1,812.95 Total Accounts Payable Deferred Property Tax 127,661.79 Total Other Current Liabilities 127,661.79 Total Current Liabilities 129,474.74 Total Liabilities 129,474.74 Equity Unrestricted Net Assets Opening Balance Equity Net Income 56,466.78 Total Equity Total Equ	Total Accounts Receivable	140,399.79
LIABILITIES & EQUITY Liabilities Current Liabilities Accounts Payable Accounts Payable 1,812.95 Total Accounts Payable Other Current Liabilities Deferred Property Tax 127,661.79 Total Other Current Liabilities 129,474.74 Total Liabilities 129,474.74 Equity Unrestricted Net Assets Opening Balance Equity Net Income Total Equity	Total Current Assets	835,006.72
Liabilities Current Liabilities Accounts Payable Accounts Payable 1,812.95 Total Accounts Payable 1,812.95 Other Current Liabilities Deferred Property Tax 127,661.79 Total Other Current Liabilities 129,474.74 Total Liabilities 129,474.74 Equity Unrestricted Net Assets Opening Balance Equity Net Income 705,531.98	TOTAL ASSETS	835,006.72
Accounts Payable 1,812.95 Total Accounts Payable 1,812.95 Other Current Liabilities 127,661.79 Total Other Current Liabilities 127,661.79 Total Current Liabilities 129,474.74 Total Liabilities 129,474.74 Equity 477,967.13 Opening Balance Equity 171,098.07 Net Income 56,466.78 Total Equity 705,531.98	Liabilities Current Liabilities	
Other Current Liabilities 127,661.79 Deferred Property Tax 127,661.79 Total Other Current Liabilities 129,474.74 Total Liabilities 129,474.74 Equity 477,967.13 Opening Balance Equity 171,098.07 Net Income 56,466.78 Total Equity 705,531.98		1,812.95
Deferred Property Tax 127,661.79 Total Other Current Liabilities 127,661.79 Total Current Liabilities 129,474.74 Total Liabilities 129,474.74 Equity 477,967.13 Opening Balance Equity 171,098.07 Net Income 56,466.78 Total Equity 705,531.98	Total Accounts Payable	1,812.95
Total Current Liabilities 129,474.74 Total Liabilities 129,474.74 Equity 477,967.13 Opening Balance Equity 171,098.07 Net Income 56,466.78 Total Equity 705,531.98		127,661.79
Total Liabilities 129,474.74 Equity Unrestricted Net Assets 477,967.13 Opening Balance Equity 171,098.07 Net Income 56,466.78 Total Equity 705,531.98	Total Other Current Liabilities	127,661.79
Equity 477,967.13 Unrestricted Net Assets 477,967.13 Opening Balance Equity 171,098.07 Net Income 56,466.78 Total Equity 705,531.98	Total Current Liabilities	129,474.74
Unrestricted Net Assets 477,967.13 Opening Balance Equity 171,098.07 Net Income 56,466.78 Total Equity 705,531.98	Total Liabilities	129,474.74
Unrestricted Net Assets 477,967.13 Opening Balance Equity 171,098.07 Net Income 56,466.78 Total Equity 705,531.98	Equity	
Net Income 56,466.78 Total Equity 705,531.98	• •	477,967.13
Total Equity 705,531.98	Opening Balance Equity	171,098.07
	Net Income	56,466.78
TOTAL LIABILITIES & EQUITY 835,006.72	Total Equity	705,531.98
	TOTAL LIABILITIES & EQUITY	835,006.72

9:58 AM 04/04/24 **Accrual Basis**

Net Income

Cascade Fire Protection District Profit & Loss Budget vs. Actual

January through March 2024

TOTAL Mar 24 **Budget** % of Budget Jan - Mar 24 \$ Over Budget Income Income **General Property Tax** 46,747.57 46,759.21 186,916.00 -140,156.79 25.02% **Vehicle Registration Tax** 1,349.62 2,780.72 13,084.00 -10,303.28 21.25% Interest earned 1,895.20 5,373.33 4,000.00 1,373.33 134.33% 54,913.26 **Total Income** 49,992.39 204,000.00 -149,086.74 26.92% **Direct Public Support** Individ, Business Contributions 10,000.00 10,000.00 10,000.00 **Total Direct Public Support** 10,000.00 Other Types of Income Shoemaker Building Income 12,655.75 12,588.75 13,860.00 -1,271.25 90.83% **Total Other Types of Income** 12,655.75 12,588.75 13,860.00 -1,271.25 90.83% -140,357.99 **Total Income** 72.648.14 77,502.01 217,860.00 35.57% **Expense District Budget** Administrative / Operations 1,021.00 3,818.23 12,000.00 -8,181.77 31.82% **Bank Fees** 0.00 0.00 300.00 -300.00 0.0% Collection-Treasurer's Fees 701.20 701.37 2.804.00 -2,102.63 25.01% 12,900.00 Insurance 100.00 11,500.00 1,400.00 112.17% Pension-State Match 0.00 0.0% 0.00 17,230.00 -17,230.00 Rent 0.00 0.00 5,000.00 -5,000.00 0.0% **Total District Budget** 35.67% 1,822.20 17,419.60 48,834.00 -31,414.40 Stations & Buildings Operations 728.56 3,148.68 6,000.00 -2,851.32 52.48% 10,000.00 -10,000.00 0.0% **Building Capital** 0.00 0.00 **Total Stations & Buildings** 728.56 3,148.68 16,000.00 -12,851.32 19.68% Fire Department's Budgets Communications-Capital Outlay 0.00 0.00 2,000.00 -2,000.00 0.0% 0.00 Communications-Supplies & Exp. 0.00 2,000.00 -2,000.00 0.0% Communications-Dispatch 0.00 0.00 1,000.00 -1,000.00 0.0% 0.00 **Radio User Fees** 0.00 6,000.00 -6,000.00 0.0% Radio M&R contract 0.00 0.00 3,000.00 -3,000.00 0.0% 0.00 0.00 0.0% Firefighting-Capital Outlay 10,000.00 -10,000.00 Firefighting-Supplies & Exp's 69.54 227.18 9,000.00 -8,772.82 2.52% Medical Services-Supplies & Exp 67.27 67.27 2,000.00 -1,932.73 3.36% **Medical Services-Capital Outlay** 0.00 0.00 1,000.00 -1,000.00 0.0% 0.00 **Training-Supplies & Expenses** 0.00 2,000.00 -2,000.00 0.0% Repair Svc Contr.(Committed) 0.00 0.00 2,700.00 -2,700.00 0.0% 172.50 Supplies & Expenses-Trucks, ... 0.00 4,000.00 -3,827.50 4.31% **Total Fire Department's Budgets** 136.81 466.95 44,700.00 1.05% -44,233.05 **Contract Services** Firefighter 0.0% 0.00 0.00 125,000.00 -125,000.00 **Total Contract Services** 0.00 0.00 125,000.00 -125,000.00 0.0% 8.97% **Total Expense** 2,687.57 21,035.23 234,534.00 -213,498.77

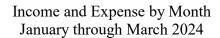
69,960.57

56,466.78

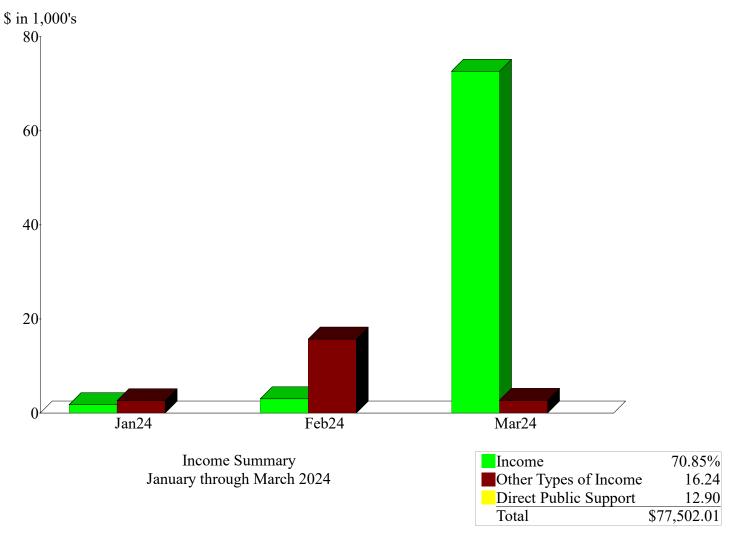
-16,674.00

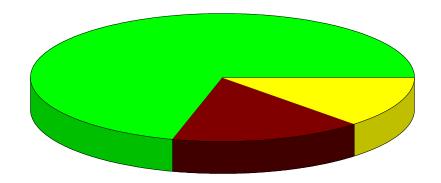
73,140.78

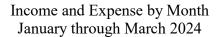
-338.65%



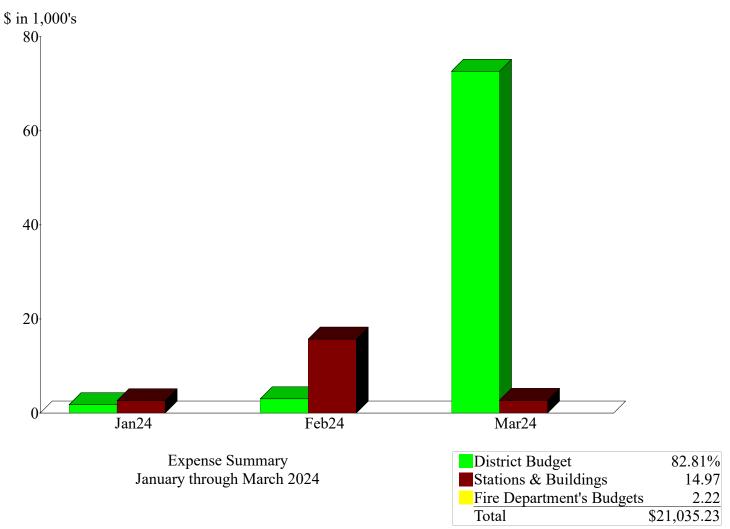


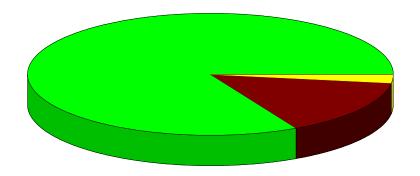














Cascade Fire Protection District

PAYMENT REQUEST 4/8/2024

Company	Invoice	Date	Amount	Comments
Black Hills Energy	7132643370	3/29/2024	\$ 82.23	
Cascade Metropolitan District	30624	3/6/2024	\$ 133.34	Paid VIA ACH
Colorado Springs Utilities	6595858371	4/2/2024	\$ 194.88	
Emergency Medical Products	2622837	3/11/2024	\$ 67.27	
High Country Pest Control	174324	2/28/2024	\$ 167.00	
Steve Lewis	33124	3/31/2024	\$ 295.00	
Teller County Waste	40124	4/1/2024	\$ 82.25	
Tribbett Agency LLC	6794	3/11/2024	\$ 100.00	
WEX	0490-00-81888-0	3/23/2024	\$ 10.00	Paid VIA ACH
WSDM District Managers	7888	2/29/2024	\$ 80.45	Postage Missed
WSDM District Managers	7933	3/31/2024	\$ 1,021.00	
TOTAL			\$ 2,233.42	

TOTAL FOR ALL FUNDS

\$	2,233.42
Ψ	2,200.72

, President