CASCADE FIRE PROTECTION DISTRICT NOTICE OF REGULAR MEETING AND AGENDA

Cascade Fire Station 8015 Severy Road Cascade, Colorado Monday, September 11, 2023 - 7:00 P.M.

From computer, tablet or smartphone. https://video.cloudoffice.avaya.com/join/974517436
By phone United States: +1 (213) 463-4500 Access Code: 974517436

Public invited to attend

Board of Directors

Mike Whittemore, President	Term Expires May 2025
Steve Lewis, Treasurer	Term Expires May 2027
Quentin Deramus, Assistant Secretary	Term Expires May 2025
Farris Issacson, Assistant Secretary	Term Expires May 2025
Bruce Seachris, Assistant Secretary	Term Expires May 2025

AGENDA

- 1. Call to Order
- 2. Declaration of Quorum/Director Qualifications/Reaffirmation of Disclosures
- 3. Approval of Agenda
- **4. Approval of Board Meeting Minutes-** from the meeting on August 14, 2023 (included in packet).
- 5. Financial Matters
 - a. Acceptance of Unaudited Financial Statements as of August 31, 2023 Balance Sheet and Profit and Loss/Budget Report (included in packet).
 - b. Ratification and Approval of Payables for the period ending September 11, 2023 (included in packet).
- 6. Cascade Volunteer Fire Department Chief's Report
- 7. Old Business
 - a. CSFD/PPAM Agreement Update
- 8. New Business
- **9. Public Comment** (Items Not on the Agenda Only. Comments are limited to 3 minutes per person and taken in Order In Which They Appear on Sign-Up Sheet)

10.Other Business

a. Next Meeting scheduled for October 9, 2023, at 7:00PM.

11.Adjournment



MINUTES OF A REGULAR MEETING OF THE BOARD OF DIRECTORS OF THE CASCADE FIRE PROTECTION DISTRICT HELD AUGUST 14, 2023, AT 7:00 PM

A regular meeting of the Board of Directors of the Cascade Fire Protection District was held on Monday, August 14, 2023, at 7:00 PM, at Cascade Fire Station, 8015 Severy Road, Cascade, CO, and via video teleconference. The meeting was open to the public.

Directors in Attendance:

Mike Whittemore Quentin Deramus Steve Lewis Farris Issacson Bruce Seachris

Also in Attendance:

Adam Noel, WSDM District Managers Tane Brown, Pension Board Mike Whooper, Cascade Volunteer Fire Department

- 1. Call to Order: President Whittemore called the meeting to order at 7:00 PM.
- **2. Declaration of Quorum/Director Qualifications/Reaffirmation of Disclosures:** Mr. Noel confirmed a quorum was present.
- 3. Quentin Deramus Appointment/Oath of Office: Director Lewis moved to appoint Quentin Deramus to the Board; seconded by Director Issacson. Motion passed unanimously.
- **4. Approval of Agenda:** The Board added the Pension Board Meeting. Director Deramus moved to approve the Agenda as amended; seconded by Director Issacson. Motion passed unanimously.
- **5. Pension Board Meeting:** The Board conducted the Pension Board Meeting.
- **6. Approval of Board Meeting Minutes May 8, 2023**: After review, Director Seachris moved to approve the May 8, 2023 Minutes; seconded by Director Issacson. Motion passed unanimously.

7. Financial Matters

a. Acceptance of Unaudited Financial Statements as of June 30, 2023 and/or July 31, 2023
 — Balance Sheet and Profit and Loss/Budget Report: Mr. Noel presented the Unaudited Financial Statements as of July 31, 2023. The Board discussed putting funds in a money

- market account. After review, Director Seachris moved to accept the Unaudited Financial Statements as presented; seconded by Director Issacson. Motion passed unanimously.
- b. Ratification and Approval of Payables for the period ending August 14, 2023: Mr. Noel presented the Payables for the period ending August 14, 2023. After review, Director Issacson moved to approve the Payables; seconded by Director Deramus. Motion passed unanimously.
- **8.** Cascade Volunteer Fire Department Chief's Report: Mr. Whooper presented the Chief's Report. He discussed the CSFD/PPAM Agreement and noted the use of the City's maintenance agreement is a big perk of the agreement. Mr. Whooper reported they applied for a grant for \$50,000 for protective gear. Mr. Whooper noted the Pikes Peak Fire Chiefs may take on the cost of the notification system for all the agencies which would save the District \$225 annually.
- 9. Old Business: There was no discussion.

10. New Business

- a. CSFD/PPAM Agreement: The Board reviewed the new proposed CSFD/PPAM for responses on Pikes Peak Highway. The agreement proposes a fixed amount of \$10,000 to Cascade for the response to all hazardous incidents on the Peak.
- b. The Board and Mr. Noel discussed the lease agreement with the Library.
- 11. Public Comment: There was no public comment.

12. Other Business

- a. Next Meeting Scheduled for September 11, 2023, at 7:00 PM.
- **13. Adjournment:** The Board unanimously adjourned the meeting at 8:09 PM.

Respectfully	submitted,	
By:		
•	Secretary for the Meeting	

THESE MINUTES ARE APPROVED AS THE OFFICIAL MAY 8, 2023 MINUTES OF THE CASCADE FIRE PROTECTION DISTRICT BY THE BOARD OF DIRECTORS SIGNING BELOW:

Mike Whittemore	
Quentin Deramus	
Steve Lewis	
Farris Issacson	
Bruce Seachris	



Cascade Fire Protection District Balance Sheet

As of August 31, 2023

ASSETS Current Assets Checking/Savings 118,175.12 ENT (00) Savings 324,199.44 ENT (10) CHECKING 324,199.44 Ent (54) - 13 Month CD 79,789.37 Ent (56) - 13 Month CD 79,789.37 Ent (56) - 13 Month CD 51,253.52 Total Checking/Savings 676,090.31 Accounts Receivable 7,105.00 Property Tax Receivable 6,497.89 Total Accounts Receivable 13,602.89 Total Current Assets 689,693.20 TOTAL ASSETS 689,693.20 LIABILITIES & EQUITY Liabilities Current Liabilities 1,263.32 Accounts Payable 1,263.32 Accounts Payable 1,263.32 Total Accounts Payable 6,497.89 Total Other Current Liabilities 6,497.89 Total Current Liabilities 7,761.21 Total Liabilities 7,761.21 Total Current Liabilities 376,251.31 Opening Balance Equity 171,098.07 Net Income 134,582.61 Total Equity <th></th> <th>Aug 31, 23</th>		Aug 31, 23
Checking/Savings 118,175.12 ENT (00) Savings 118,175.12 ENT (10) CHECKING 324, 199.44 Ent (54) - 13 Month CD 79,789.37 Ent (56) - 13 Month CD 79,789.37 Ent (56) - 13 Month CD 51,253.52 Total Checking/Savings 676,090.31 Accounts Receivable 7,105.00 Accounts Receivable 6,497.89 Total Accounts Receivable 13,602.89 Total Current Assets 689,693.20 TOTAL ASSETS 689,693.20 TOTAL ASSETS 689,693.20 LIABILITIES & EQUITY Liabilities Accounts Payable 1,263.32 Total Accounts Payable 1,263.32 Other Current Liabilities 6,497.89 Total Other Current Liabilities 6,497.89 Total Current Liabilities 7,761.21 Total Liabilities 7,761.21 Equity Unrestricted Net Assets 376,251.31 Opening Balance Equity 171,098.07 Net Income 134,582.61 Total Equity 681,931.99	ASSETS	
ENT (00) Savings 118,175.12 ENT (10) CHECKING 324,199.44 Ent (54) - 13 Month CD 102,672.86 Ent (55) - 13 Month CD 79,789.37 Ent (56) - 13 Month CD 51,253.52 Total Checking/Savings 676,090.31		
ENT (10) CHECKING Ent (54) - 13 Month CD Ent (54) - 13 Month CD Fint (56) - 13		
Ent (\$4) - 13 Month CD 102,672.86 Ent (\$5) - 13 Month CD 79,789.37 Ent (\$6) - 13 Month CD 51,253.52 Total Checking/Savings 676,090.31 Accounts Receivable 7,105.00 Accounts Receivable 6,497.89 Total Accounts Receivable 13,602.89 Total Current Assets 689,693.20 TOTAL ASSETS 689,693.20 LIABILITIES & EQUITY Liabilities Current Liabilities 1,263.32 Total Accounts Payable 1,263.32 Total Accounts Payable 1,263.32 Other Current Liabilities 6,497.89 Total Other Current Liabilities 6,497.89 Total Current Liabilities 7,761.21 Total Liabilities 7,761.21 Equity Unrestricted Net Assets 376,251.31 Opening Balance Equity 171,098.07 Net Income 134,582.61 Total Equity 681,931.99		•
Ent (55) - 13 Month CD 79,789.37 Ent (66) - 13 Month CD 51,253.52 Total Checking/Savings 676,090.31 Accounts Receivable 7,105.00 Accounts Receivable 7,105.00 Property Tax Receivable 6,497.89 Total Accounts Receivable 13,602.89 Total Current Assets 689,693.20 TOTAL ASSETS 689,693.20 LIABILITIES & EQUITY Liabilities Current Liabilities 4ccounts Payable Accounts Payable 1,263.32 Total Accounts Payable 1,263.32 Other Current Liabilities 6,497.89 Total Other Current Liabilities 6,497.89 Total Other Current Liabilities 7,761.21 Total Liabilities 7,761.21 Total Liabilities 7,761.21 Equity Unrestricted Net Assets 376,251.31 Opening Balance Equity 171,098.07 Net Income 134,582.61 Total Equity 681,931.99	` '	· · · · · · · · · · · · · · · · · · ·
Ent (56) - 13 Month CD 51,253.52 Total Checking/Savings 676,090.31 Accounts Receivable 7,105.00 Accounts Receivable 6,497.89 Total Accounts Receivable 13,602.89 Total Current Assets 689,693.20 TOTAL ASSETS 689,693.20 LIABILITIES & EQUITY Liabilities Current Liabilities Accounts Payable Accounts Payable 1,263.32 Total Accounts Payable 1,263.32 Other Current Liabilities 6,497.89 Total Other Current Liabilities 6,497.89 Total Current Liabilities 7,761.21 Total Liabilities 7,761.21 Equity Unrestricted Net Assets 376,251.31 Opening Balance Equity 171,098.07 Net Income 134,582.61 Total Equity 681,931.99	• •	•
Total Checking/Savings 676,090.31 Accounts Receivable Accounts Receivable Property Tax Receivable 6,497.89 7,105.00 Property Tax Receivable 13,602.89 13,602.89 Total Current Assets 689,693.20 689,693.20 TOTAL ASSETS 689,693.20 689,693.20 LIABILITIES & EQUITY Liabilities Current Liabilities Accounts Payable Accounts Payable 1,263.32 1,263.32 Total Accounts Payable 1,263.32 6,497.89 Total Other Current Liabilities Deferred Property Tax 6,497.89 6,497.89 Total Other Current Liabilities 7,761.21 7,761.21 Total Liabilities 7,761.21 7,761.21 Equity Unrestricted Net Assets 9,76,251.31 Opening Balance Equity 171,098.07 Net Income 134,582.61 7,761.29 Total Equity 681,931.99		· · · · · · · · · · · · · · · · · · ·
Accounts Receivable	Ent (36) - 13 Month CD	
Accounts Receivable Property Tax Receivable 7,105.00 6,497.89 Total Accounts Receivable 13,602.89 Total Current Assets 689,693.20 TOTAL ASSETS 689,693.20 LIABILITIES & EQUITY Liabilities Current Liabilities Accounts Payable Accounts Payable Accounts Payable 1,263.32 1,263.32 Other Current Liabilities Deferred Property Tax 6,497.89 6,497.89 Total Other Current Liabilities 6,497.89 7,761.21 Total Liabilities 7,761.21 7,761.21 Equity Unrestricted Net Assets Opening Balance Equity Net Income 134,582.61 376,251.31 17,098.07 134,582.61 Total Equity 681,931.99	Total Checking/Savings	676,090.31
Property Tax Receivable 6,497.89 Total Accounts Receivable 13,602.89 Total Current Assets 689,693.20 TOTAL ASSETS 689,693.20 LIABILITIES & EQUITY Current Liabilities Current Liabilities 1,263.32 Accounts Payable 1,263.32 Total Accounts Payable 1,263.32 Other Current Liabilities 6,497.89 Total Other Current Liabilities 6,497.89 Total Current Liabilities 7,761.21 Total Liabilities 7,761.21 Equity 171,098.07 Net Income 134,582.61 Total Equity 681,931.99	Accounts Receivable	
Total Accounts Receivable 13,602.89 Total Current Assets 689,693.20 TOTAL ASSETS 689,693.20 LIABILITIES & EQUITY Liabilities Current Liabilities Accounts Payable Accounts Payable 1,263.32 Total Accounts Payable 1,263.32 Other Current Liabilities 6,497.89 Total Other Current Liabilities 6,497.89 Total Current Liabilities 7,761.21 Total Liabilities 7,761.21 Total Liabilities 376,251.31 Opening Balance Equity 171,098.07 Net Income 134,582.61 Total Equity 681,931.99		
Total Current Assets 689,693.20 TOTAL ASSETS 689,693.20 LIABILITIES & EQUITY Liabilities Current Liabilities Accounts Payable Accounts Payable 1,263.32 Total Accounts Payable 1,263.32 Other Current Liabilities 6,497.89 Total Other Current Liabilities 6,497.89 Total Current Liabilities 7,761.21 Total Liabilities 7,761.21 Equity Unrestricted Net Assets 376,251.31 Opening Balance Equity 171,098.07 Net Income 134,582.61 Total Equity 681,931.99	Property Tax Receivable	6,497.89
TOTAL ASSETS 689,693.20 LIABILITIES & EQUITY Liabilities Current Liabilities Accounts Payable 1,263.32 Total Accounts Payable 1,263.32 Other Current Liabilities Deferred Property Tax 6,497.89 Total Other Current Liabilities 6,497.89 Total Current Liabilities 7,761.21 Total Liabilities 7,761.21 Equity Unrestricted Net Assets 376,251.31 Opening Balance Equity 171,098.07 Net Income 134,582.61 Total Equity 681,931.99	Total Accounts Receivable	13,602.89
LIABILITIES & EQUITY Liabilities Current Liabilities Accounts Payable Accounts Payable 1,263.32 Total Accounts Payable Other Current Liabilities Deferred Property Tax 6,497.89 Total Other Current Liabilities 7,761.21 Total Liabilities 7,761.21 Equity Unrestricted Net Assets Opening Balance Equity Net Income 134,582.61 Total Equity Current Liabilities 681,931.99	Total Current Assets	689,693.20
Liabilities Current Liabilities Accounts Payable Accounts Payable 1,263.32 Total Accounts Payable Other Current Liabilities Deferred Property Tax 6,497.89 Total Other Current Liabilities 7,761.21 Total Liabilities 7,761.21 Equity Unrestricted Net Assets Opening Balance Equity Net Income 134,582.61 Total Equity Courrent Liabilities 681,931.99	TOTAL ASSETS	689,693.20
Accounts Payable 1,263.32 Total Accounts Payable 1,263.32 Other Current Liabilities 6,497.89 Total Other Current Liabilities 6,497.89 Total Current Liabilities 7,761.21 Total Liabilities 7,761.21 Equity 376,251.31 Opening Balance Equity 171,098.07 Net Income 134,582.61 Total Equity 681,931.99	Liabilities Current Liabilities	
Other Current Liabilities Deferred Property Tax 6,497.89 Total Other Current Liabilities 6,497.89 Total Current Liabilities 7,761.21 Total Liabilities 7,761.21 Equity Unrestricted Net Assets Opening Balance Equity Net Income 134,582.61 Total Equity 681,931.99	•	1,263.32
Deferred Property Tax 6,497.89 Total Other Current Liabilities 6,497.89 Total Current Liabilities 7,761.21 Total Liabilities 7,761.21 Equity 376,251.31 Opening Balance Equity 171,098.07 Net Income 134,582.61 Total Equity 681,931.99	Total Accounts Payable	1,263.32
Total Other Current Liabilities 6,497.89 Total Current Liabilities 7,761.21 Total Liabilities 7,761.21 Equity Unrestricted Net Assets 376,251.31 Opening Balance Equity 171,098.07 Net Income 134,582.61 Total Equity 681,931.99	Other Current Liabilities	
Total Current Liabilities 7,761.21 Total Liabilities 7,761.21 Equity 376,251.31 Opening Balance Equity 171,098.07 Net Income 134,582.61 Total Equity 681,931.99	Deferred Property Tax	6,497.89
Total Liabilities 7,761.21 Equity Unrestricted Net Assets Opening Balance Equity Net Income 171,098.07 Total Equity 681,931.99	Total Other Current Liabilities	6,497.89
Equity 376,251.31 Opening Balance Equity 171,098.07 Net Income 134,582.61 Total Equity 681,931.99	Total Current Liabilities	7,761.21
Unrestricted Net Assets 376,251.31 Opening Balance Equity 171,098.07 Net Income 134,582.61 Total Equity 681,931.99	Total Liabilities	7,761.21
Opening Balance Equity 171,098.07 Net Income 134,582.61 Total Equity 681,931.99	Equity	
Net Income 134,582.61 Total Equity 681,931.99	Unrestricted Net Assets	
Total Equity 681,931.99		•
	Net Income	134,582.61
TOTAL LIABILITIES & EQUITY689,693.20	Total Equity	681,931.99
	TOTAL LIABILITIES & EQUITY	689,693.20

4:00 PM 09/07/23 **Accrual Basis**

Income

Income

Delinquent Interest

Interest earned

Other Types of Income

Total Income Grants received

Total Income

District Budget

Bank Fees

Insurance

Tax Abatements

Building Capital

Total Stations & Buildings

Fire Department's Budgets

Radio User Fees

Communications-Capital Outlay

Communications-Dispatch

Firefighting-Capital Outlay

Firefighting-Supplies & Exp's

Medical Services-Supplies & Exp

Medical Services-Capital Outlay

Training-Supplies & Expenses

Repair Svc Contr.(Committed)

Total Fire Department's Budgets

Contract Services Firefighter

Total Expense

Net Income

Total Contract Services

Supplies & Expenses-Trucks, ...

4,274.78

9,898.14

34,909.44

134,582.61

226,444.00

-44,822.00

-191,534.56

179,404.61

Communications-Supplies & Exp.

Radios - Repairs & Maintenance

Total District Budget Stations & Buildings Operations

Pension

Rent

Expense

General Property Tax

Vehicle Registration Tax

Shoemaker Building Income

Administrative / Operations

Collection-Treasurer's Fees

Ballot item/Mill Levy Increase

Miscellaneous Revenue

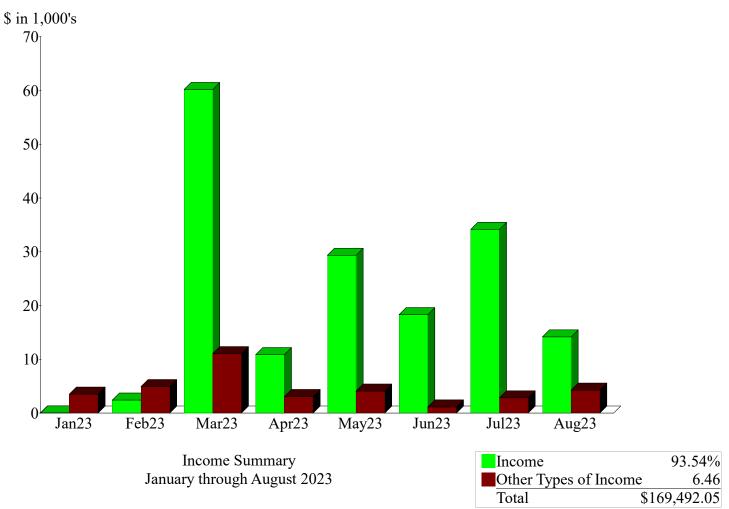
Total Other Types of Income

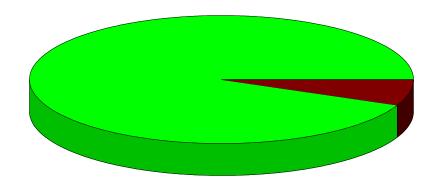
Cascade Fire Protection District Profit & Loss Budget vs. Actual

TOTAL January through August 2023 Aug 23 Jan - Aug 23 **Budget** \$ Over Budget % of Budget 144.47 217.97 4,805.49 143,332.65 145,025.00 -1,692.35 98.83% 8,536.79 10,152.00 -1,615.21 84.09% 1,211.21 973.75 6,461.64 7.134.92 158.549.05 155.177.00 3.372.05 102.17% 0.00 0.00 20,000.00 -20,000.00 0.0% 7,038.00 6,559.00 101.77% 6,445.00 114.00 4.384.00 0.00 7,038.00 10,943.00 6,445.00 4,498.00 169.79% 14,172.92 169,492.05 181,622.00 -12,129.95 93.32% 1.000.00 8.507.09 12.000.00 -3.492.91 70.89% 0.00 0.00 100.00 -100.00 0.0% 0.00 252.73 74.25 2,153.27 2,175.00 -21.73 99.0% 0.00 10,406.00 11,000.00 -594.00 94.6% 0.00 0.00 13,369.00 -13,369.00 0.0% 0.00 19.45 5,000.00 -4,980.55 0.39% 0.00 0.00 100.00 -100.00 0.0% 1,074.25 21,338.54 43,744.00 -22,405.46 48.78% 422.00 4,488.46 5,000.00 -511.54 89.77% 0.00 0.00 8,000.00 -8,000.00 0.0% 422.00 4,488.46 13,000.00 -8,511.54 34.53% 0.00 0.00 2,000.00 -2,000.00 0.0% 0.00 1,675.26 2,000.00 -324.74 83.76% 0.00 1.000.00 1,000.00 0.00 100.0% 0.00 0.00 3,000.00 -3,000.00 0.0% 2,610.00 2,610.00 6,000.00 -3,390.00 43.5% 0.00 0.00 10,000.00 -10,000.00 0.0% 93.09 3,000.71 9,000.00 -5,999.29 33.34% 0.00 721.03 2,000.00 -1,278.97 36.05% 0.00 0.00 1,000.00 -1,000.00 0.0% 75.44 100.0% 75.44 0.00 75.44 0.00 0.00 2,700.00 -2,700.00 0.0% 0.00 0.00 6,000.00 -6,000.00 0.0% 9,082.44 -35,617.56 2,778.53 44,700.00 20.32% 0.0% 0.00 0.00 125,000.00 -125,000.00 0.00 125,000.00 -125,000.00 0.0% 0.00

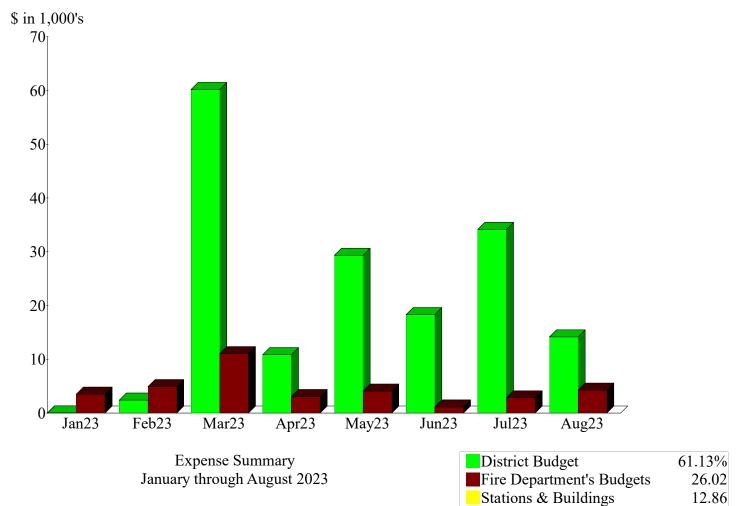
15.42%

-300.26%

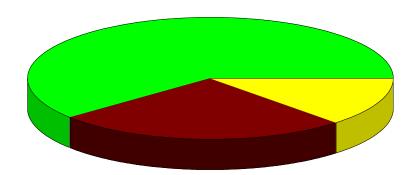




\$34,909.44



Total





Cascade Fire Protection District

PAYMENT REQUEST

9/11/2023

Company	Invoice	Date	Amount	Comments
Black Hills Energy	7132643370	8/30/2023	\$ 20.88	
Cascade Metropolitan District	90623	9/6/2023	\$ 96.12	Paid VIA ACH
Colorado Springs Utilities	6595858371	9/1/2023	\$ 111.57	
High Country Pest Control	980598	8/15/2023	\$ 167.00	
Rich Kenyun	1.13668E+16	8/28/2023	\$ 75.44	
Teller County Waste	101130414150	9/5/2023	\$ 67.00	
WEX	0490-00-81888-0	8/23/2023	\$ 213.91	Paid VIA ACH
WSDM District Managers	7640	8/31/2023	\$ 1,000.00	
TOTAL			\$ 1,751.92	

TOTAL FOR ALL FUNDS

\$ 1,751.92

, President